

Filters And Strainers

INLINE AND SIDE ENTRY





These filter and strainer types are designed primarily for removal of particles of various sizes from a product. They are not intended to remove odors or impurities. Capabilities vary according to line pressure, size and amount of particles in product, etc

Be sure to protect unit from damage when used with high speed or positive pump by using bypass or pressure relief system.

SPX FLOW, Inc. (NYSE:FLOW) is a leading manufacturer of innovative flow technologies, many of which help define the industry standard in the market segments they serve. From its headquarters in Charlotte, North Carolina, it operates a sales and support network, centers of manufacturing excellence, and advanced engineering facilities, throughout the world. Its cutting-edge flow components and process equipment portfolio includes a wide range of pumps, valves, heat exchangers, mixers, homogenizers, separators, filters, UHT, and drying technology that meet many application needs. Its expert engineering capability also makes it a premium supplier of customized solutions and complete, turn-key packages to meet the most exacting of installation demands.

Incorporating many leading brands, SPX FLOW has a long history of serving the food and beverage, power and energy, and industrial market sectors. Its designs and engineered solutions help customers drive efficiency and productivity, increase quality and reliability, and meet the latest regulatory demands. In-depth understanding of applications and processes, state-of-the-art Innovation Centers, and advanced pilot/testing technology further assist in optimizing processes and reducing timescales to reliably meet production targets.

To learn more about SPX FLOW capabilities, its latest technology innovations and complete service offerings, please visit www.spxflow.com.

Inline and Side Entry Filters and Strainers

PRODUCT FEATURES AND BENEFITS:

Waukesha Cherry-Burrell stainless steel filters and strainers offer: sanitary, efficient flow design; flexibility in installation; and quick and simple cleanup.

Filters provide a reliable means of removing fine particles from liquids. Filtering media must be removed and disposed periodically. Strainers, on the other hand, are coarse filters that remove larger particles. The straining mesh can be reused after cleaning.

DIMENSIONS:

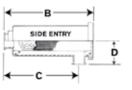
inches (mm)		SHORT		LONG				
		Α	В	С	Α	В	С	D
E E	1.00 (25)	15.75 (400)	14.22 (361)	12.41 (315)	35.37 (898)	33.81 (858)	32.00 (812)	3.50 (88)
	1.50 (38)	15.75 (400)	14.22 (361)	12.16 (309)	35.37 (898)	33.81 (858)	31.75 (806)	3.50 (88)
D/S-L	2.00	15.75	14.22	11.91	35.37	33.81	31.50	3.50
	(50)	(400)	(361)	(303)	(898)	(858)	(800)	(88)
BUTTWELD/S-LINE	2.50	15.75	14.22	11.66	35.37	33.81	31.25	3.50
	(63)	(400)	(361)	(296)	(898)	(858)	(793)	(88)
BUT	3.00	15.75	14.22	11.41	35.37	33.81	31.00	3.50
	(76)	(400)	(361)	(290)	(898)	(858)	(787)	(88)
	4.00 (101)	N/A	14.22 (361)	10.91 (277)	N/A	33.81 (858)	30.50 (774)	3.50 (88)
	1.00	16.18	14.47	12.66	35.81	34.06	32.25	3.75
	(25)	(410)	(368)	(322)	(909)	(865)	(819)	(95)
	1.50	16.31	14.60	12.53	35.93	34.18	32.12	3.87
	(38)	(414)	(371)	(319)	(912)	(868)	(815)	(98)
BEVEL	2.00	16.34	14.60	12.28	35.97	34.18	31.87	3.87
	(50)	(415)	(371)	(311)	(914)	(868)	(809)	(98)
8	2.50	16.72	14.84	12.28	36.34	34.43	31.87	4.12
	(63)	(425)	(377)	(311)	(923)	(874)	(809)	(104)
	3.00	17	14.84	12.03	36. 62	34.43	31.62	4.12
	(76)	(431)	(377)	(304)	(930)	(874)	(803)	(104)
	4.00 (101)	N/A	14.84 (377)	11.53 (292)	N/A	34.43 (874)	31.12 (790)	4.12 (104)
	1.00	16.56	14.84	13.03	36.18	34.44	32.63	4.13
	(25)	(420)	(384)	(331)	(918)	(874)	(829)	(105)
	1.50	16.78	15.12	13.06	36.41	34.71	32.66	4.41
	(38)	(426)	(376)	(331)	(925)	(881)	(829)	(112)
ALE I	2.00	17.20	15.40	13.09	36.78	35.00	32.69	4.69
	(50)	(436)	(391)	(332)	(934)	(889)	(830)	(119)
FEMALE	2.50	17.46	15.59	13.03	37.09	35.19	32.63	4.88
	(63)	(444)	(395)	(331)	(942)	(894)	(829)	(124)
	3.00	18.87	15.78	12.97	38.50	35.37	32.56	5.06
	(76)	(479)	(400)	(329)	(977)	(898)	(827)	(129)
	4.00 (101)	N/A	16.09 (409)	12.78 (324)	N/A	35.69 (906)	32.38 (822)	5.38 (137)
	1.00	16.17	14.65	12.84	36.80	33.87	32.44	3.94
	(25)	(411)	(372)	(326)	(934)	(860)	(824)	(100)
	1.50	16.39	14.94	12.87	36.02	34.00	32.47	4.22
	(38)	(416)	(379)	(327)	(915)	(863)	(824)	(107)
-	2.00	16.66	15.16	12.84	36.26	33.93	32.44	4.44
	(50)	(423)	(385)	(326)	(921)	(861)	(824)	(113)
MALE	2.50	16.84	15.28	12.71	36.47	34.12	32.31	4.57
	(63)	(427)	(388)	(323)	(926)	(866)	(821)	(116)
	3.00	18.25	15.47	12.65	37.88	34.12	32.25	4.75
	(76)	(464)	(393)	(321)	(962)	(866)	(819)	(121)
	4.00 (101)	N/A	15.78 (401)	12.47 (317)	N/A	34.12 (866)	32.06 (814)	5.06 (128)

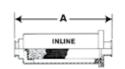


Inline Strainers
1" (25 mm) thru 3"
(76 mm)



Side Entry Strainers 1" (25 mm) thru 4" (76 mm)







HOW TO BUILD YOUR PART NUMBER:

For ease in ordering, please see the features and options below to select the filter or strainer that fits your needs. Go on-line to our eSales website and order your filter or strainer using the options you selected.

1. Style:

- In-Line
- Side Entry

2. Size:

- Long
- Short

3. Line Size:

- 1" (25mm)
- 1.5" (38 mm)
- 2" (50 mm)
- 2.5" (63 mm)
- 3" (76 mm)

4. Back Up Tube:

- ¼" (6.35mm) Holes
- 1/8" (3.17mm) Holes
- ¼" (6.35mm) Holes HD
- None

5. Port Inlet:

- S-Line (S)
- Weld (W)
- Bevel Seat (B)
- Female I-Line (I)
- remale i-Line (i)
- Male I-Line (MI)
- Q-Line (Q)
- SMS (SMS)
- Din (Din)

6. Port Outlet:

- S-Line (S)
- Weld (W)
- Bevel Seat (B)
- . .
- Female I-Line (I)
- Male I-Line (MI)
- Q-Line (Q)
- SMS (SMS)
- Din (Din)

7. Overscreen:

- Cotton (300 Micron)
- Nylon (800 Micron)
- Rayon (25-30 Micron)
- S.S. mesh (6, 8, 10, 12,16, 20, 24, 30, 40, 50, 60, 80, 100, 150, 200, 325)
- None

8. Elastomer:

- Buna
- FKM
- Silicone
- EPDM
- EPDM SF

9. Tags:

- None
- Stainless Steel Tags
- Paper Tags

Typical product applications

Food

Baby Foods, Soups, Stews
Tomato Paste
Fruit Puree
Vegetables, Diced, Slurries
Puddings, Jams, Jellies
Salad Dressings, Mayonnaise



Beverage

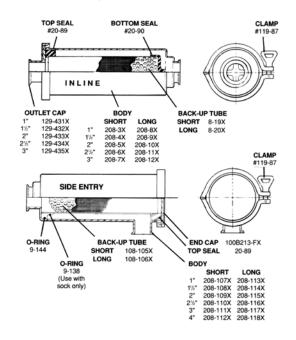
Beer, Wort, Yeast Soft Drinks Fruit Concentrates Fruit Drinks



REPLACEMENT PARTS - HOW TO ORDER:

Part Numbers for Clamp Type and Buna (N):

- For Bevel Connections Add "T" to Part No. i.e. 129-431TX
- For Female Connections Add "F" to Part No. i.e. 129-431FX
- For Male Connections Add "M" to Part No. i.e. 129-431MX
- For Seals & O-Rings in Viton Add "V" to Part No. i.e. 20-89V
- For Seals & O-Rings in EPDM Add "E" to Part No. i.e. 20-89E
- For Seals & O-Rings in Silicone Add "S" to Part No. i.e. 20-89S



INLINE AND SIDE ENTRY

SPXFLOW

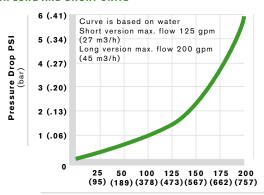
PART NUMBERS FOR SOCK AND MESH RATING:

MEGH	ORDER	NUMBER	MICRON	SPACE	%	WIRE SIZE
MESH	SHORT	LONG	RATING	BETWEEN WIRES	OPEN	
6	8-137X	8-138X	3353	0.132	62.7	0.035
8	8-130X	8-131X	2540	0.100	64.0	0.025
10	8-126X	8-127X	1905	0.075	56.3	0.025
12	8-132X	8-133X	1524	0.060	51.8	0.023
16	8-83X	8-84X	1130	0.045	50.7	0.017
20	8-29X	8-30X	864	0.034	46.2	0.016
30	8-85X	8-86X	533	0.021	40.8	0.012
40	8-13X	8-16X	381	0.015	36.0	0.010
50	8-128X	8-129X	280	0.011	30.3	0.009
60	8-31X	8-32X	229	0.009	30.5	0.008
80	8-14X	8-17X	178	0.007	31.4	0.006
100	8-33X	8-34X	140	0.006	36.0	0.004
150	8-15X	8-18X	104	0.004	37.4	0.003
200	8-103X	8-104X	73	0.003	33.6	0.002
325	8-119X	8-120X	43	0.002	30.0	0.014

Pressure Rating:	200 PSI (30 BAR) at 70	°F (21°C)
Filter Area: Short	- 1 ft² (.09 m²) or Long-	2 ft ² (.18 m ²)

	ORDER NUMBER					
Socks	Short	Long	Micron Rating			
Cotton	8-23	8-26	300			
Nylon	8-24	8-27	800			
Rayon	8-25	8-28	25-30			

FILTER/STRAINER PRESSURE DROP CURVE FOR LONG AND SHORT UNITS



GPM (Liters per Minute)

SPX FLOW

611 Sugar Creek Road

Delavan, WI 53115

P: (262) 728-1900 or (800) 252-5200

F: (262) 728-4904 or (800) 252-5012

E: wcb@spxflow.com

SPX FLOW reserves the right to incorporate our latest design and material changes without notice or obligation.

Design features, materials of construction and dimensional data, as described in this bulletin, are provided for your information only and should not be relied upon unless confirmed in writing. Please contact your local sales representative for product availability in your region. For more information visit www.spxflow.com.

The green ">" is a trademark of SPX FLOW, Inc.

ISSUED 01/2016 FH-1843

COPYRIGHT © 2016 SPX FLOW. Inc.