spirax sarco **DFG300**

TI-P405-37

AB Issue 6

Automatic or Manual Actuated Boiler Blowdown Valves

DescriptionThe DFG300 is specifically designed for the removal of suspended/deposited solids and water from the bottom of steam boilers. The DFG300 is available in air/water actuated and manual versions. The air/water-actuated version is supplied with a manual hand lever. The valve is spring-to-close on power failure and the manual version can easily be upgraded to an automatic version.

When used with a Spirax Sarco blowdown controller the automatic version provides timed control of blowdown, ensuring that the recommended blowdown occurs with the minimum of heat loss and avoids duplication and omissions.

The valve can be fitted with a mechanical switchbox. This can be linked to the blowdown controller or a BMS system to indicate when

the valve has not closed. An optional $\frac{1}{4}$ " 3-way solenoid valve may be directly mounted on the side of the actuator.

Principal features:

- Engineered for the specific application of bottom blowdown.
- Easily upgraded from manual to automatic operation.
- Dedicated self-adjusting and self-cleaning spindle seals.
- Flow pressure assists closing.

Available types

DFG300A	DN25, DN32, DN40 and DN50 steel bodied air/water actuated valve supplied with manual actuation lever.
DFG300AX	DN25 stainless steel bodied air/water actuated valve supplied with manual actuation lever.

- DN25, DN32, DN40 and DN50 steel bodied * DFG300M manually actuated valve complete with lever.
- * DFG300MX DN25 stainless steel bodied manually actuated valve complete with lever.
- * Please note: The DFG300M and DFG300MX can be automated.

Optional extras:

- Automatic bottom blowdown timer controller.
- 3-port solenoid valve.
- Mechanical switch (with mounting kit).
- Pneumatic actuator upgrade kit.

The DFG300 fully complies with the requirements of the European Pressure Equipment Directive 97/23/EC.

The DFG300 is available with material certification to EN 10204 3.1. Note: All certification/inspection requirements must be stated at the time of order placement.

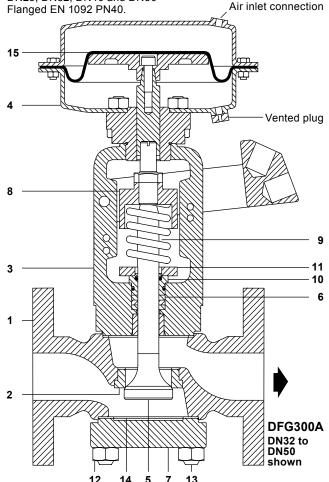
Technical data

Solenoid	Supply voltage 24 Vdc, 24 Vac, 230 Vac or 110 Vac			
valve	Protection rating (with co	onnector) IP65		
Mechanical	Supply voltage	600 Vac and 250 Vdc max		
switch	Protection rating (body)	IP67		
Blowdown	Supply voltage	230 Vac or 115 Vac		
timer controller	Protection rating (housing	g) IP40		

K_{VS} values

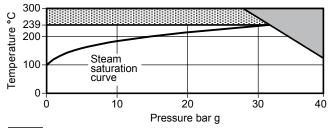
Valve size	DN25	DN32	DN40	DN50
Seat diameter (n	nm) 25	40	40	40
K _{VS} values	17	20	24	30
For conversion:	C., (UK) = K.,	x 0 963	C., (US) = K	. x 1 156

Sizes and pipe connections DN25, DN32, DN40 and DN50



IVI	ateriai	<u> </u>		
No	. Part		Material	
1	Body	A or M	Steel	GP 240 GH
		AX or MX	Stainless steel	AISI 316
2	Valve	DN25	Stellited stainless steel	ASTM A479 316
4	seat	DN32-DN50	Stainless steel	BS 970 431 S29
3	Bonnet	/ yoke	Steel	GP 240 GH
4	Actuato	r housing	Pressed steel	
5	Valve head		Stellited stainless steel	ASTM A479 316
6	Gland s	eals	Graphite rings	
7	Bottom	A or M	Steel	GP 240 GH
′	cover	AX or MX	Stainless steel	AISI 316
8	Spring guide		Steel	Fe 37B
9	Spring		Spring steel	
10	Gland b	ush	Stainless steel	ASTM A479 316
11	Stuffing	box flange	Steel	Fe 37B
12	Body nuts		Steel	ASTM A194 2H
13	Body studs		Steel	ASTM A193 B7
14	Body gasket		Reinforced graphite	
15	Diaphra	gm	Fabric reinforced nitrile	e rubber

Pressure / temperature limits



The product must not be used in this region.

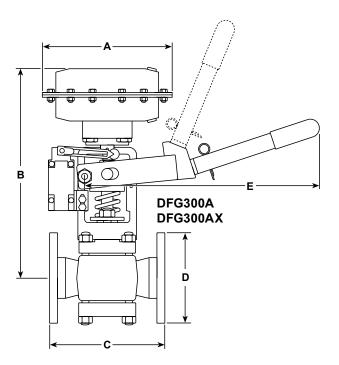
The product should not be used in this region or beyond its operating range as damage to the internals may occur.

its operating range as damage to the internals may occur.					
Body design conditions PN40					
PMA	Maxim	um allowable pressure	40 bar g @ 120°C		
TMA	Maxim	um allowable temperature	300°C @ 27.5 bar		
Minimu	m allow	able temperature	0°C		
РМО		um operating pressure urated steam service	32 bar g @ 239°C		
TMO	Maxim	um operating temperature	239°C @ 32 bar g		
Ambient operating temperature range -20°C to +90°C			-20°C to +90°C		
Maximum operating air / water pressure 6 bar g					
		Differential pressure			
		(ΔP) across the valve	Minimum air pressure		
Minimum air pressure		10 bar g	4.0 bar g		
		15 bar g	4.5 bar g		
		20 bar g	5.0 bar g		
		25 bar g	5.5 bar g		
		30 bar g	6.0 bar g		
		32 bar g	6.0 bar g		

70°C Maximum temperature for a water actuated valve Designed for a maximum cold hydraulic test pressure of 60 bar g

Dimensions / weights (approximate) in mm and kg

Size	Α	В	B1	С	D	E	Weight
DN25	209	340	237	160	115	700	20
DN32	209	330	229	180	140	700	23
DN40	209	330	229	200	150	700	26
DN50	209	330	229	230	165	700	28



Spare parts and accessoriesThe spare parts available are detailed below. No other parts are supplied as spares.

Available spares (reference drawing overleaf)

Stuffing box packing (3 off)	6
Actuator diaphragm	15
Gaskets kit (4 sets)	14
Mechanical switch (without mounting kit)	
Manual actuation lever (see drawings below)	

How to order spares

Always order spares by using the description given in the column headed 'Available spares' and state the type and size of the valve. Example: 1 off Actuator diaphragm for a Spirax Sarco DN40 DFG300A automatic boiler blowdown valve.

Safety information, installation and maintenance

For full details see the Installation and Maintenance Instructions supplied with the product.

Installation note: The valve should preferably be installed with the actuator vertically above the pipework and the flow direction as indicated on the valve body. It can be fitted in other positions, but not upside down.

Disposal: These products are recyclable. No ecological hazard is anticipated with the disposal of the product, providing due care is taken.

How to specify

Two-port single seat valve, Spirax Sarco model DFG300A, DFG300AX, DFG300M or DFG300MX, suitable for bottom blowdown applications up to a maximum of 32 bar g.

The valve should be air and/or hand actuated. The valve is to be self-adjusting and have a self-cleaning stuffing system. The valve is to have flanged EN 1092 PN40 connections. Valve options to be mounted on site: 3-port solenoid valve 25 Vdc and mechanical switch.

How to order

Example: 1 off DN50 Spirax Sarco DFG300A automatically actuated boiler blowdown valve having flanged EN 1092 PN40 connections.

Notes:

- 1. The hand lever is included as standard.
- 2. The mechanical switch is supplied separately with a mounting kit.
- 3. Note options requested are not supplied fitted to the valve.

