



Type 8695 can be combined with...



Type 2101 Globe valve actuator ø 50 mm



Type 2100 Angle-seat valve actuator ø 50 mm

The control head Type 8695 is optimized for integrated mounting on the 21XX process valve series with smaller actuator sizes. The registration of the valve position is done through a contact-free analog position sensor, which automatically recognises and saves the valve end position through the teach function when starting up. The integrated pilot valve controls single or double-acting actuators.

The design of the control unit and the actuator is specially designed for the requirements of a hygienic process environment and enables an internal control air channel without external

Besides the electrical position feedback signal the status of the device is shown directly on the control head itself through coloured LEDs showing a clear visible valve position status. As an option a fieldbus interface, AS-Interface, can be chosen.

The housing is easy to clean and features proven IP protection and chemically resistant materials for use in hygienic processing in food, beverage and pharmaceutical industries. Combined with Bürkert ELEMENT actuators the unique pilot valve system enables a compressed air recycling that avoids actuator chambers contamination from the environment.

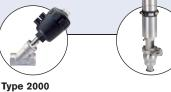
Control Head for the integrated mounting on process valves

- Contact-free inductive valve position registration (Teach function)
- Coloured illuminated status display
- Internal control air routing
- Fieldbus AS-Interface or DeviceNet (option)
- With ATEX II cat. 3G/D approval



Type 2103





Diaphragm valve

actuator ø 50 mm

Hygienic process valves

Technical data		
Material		
Body	PPS, stainless steel	
Cover	PC	
Sealing	EPDM	
Control medium	neutral gases, air, quality classes acc. to ISO 8573-1	
Dust concentration	Class 7 (<40 µm particle size)	
Particle density	Class 5 (<10 mg/m³)	
Pressure condensation point	Class 3 (<-20 °C)	
Oil concentration	Class X (<25 mg/m³)	
Supply pressure	0 to 7 bar 1)	
Actuator system	for single or double-acting actuators	
Actuator series 21XX	actuator ø 50 mm	
Pilot air ports	Threaded ports G1/8 stainless steel or	
	push-in connector (tube Ø 6mm / 1/4")	
Position feedback	Analog position sensor (contact-free) with autotune	
	switchpoint (PNP) (NPN on request)	
Stroke range valve spindle	2,5 to 32 mm	
Ambient temperature		
with pilot valve	-10 to +55 °C	
Without pilot valve	-20 to +60 °C	
Installation	as required, preferably with actuator in upright position	
Protection type	IP 65/67 according to EN 60529, Type 4X	
Protection class	3 acc. to DIN EN 61140	
Approvals	ATEX II cat. 3G/D	
	cULus Cert. No. 238179	
Ignition protection	II 3D Ex to IIIC T135 °C Do	
•	II 3G Ex nA IIC T4 Gc	
Fieldbus communication	AS-Interface / DeviceNet	
(option)		
Conformity	EMC directive 2014/30/EU	

¹⁾ The supply pressure has to be 0,5 - 1 bar above the minimum required pilot pressure for the valve actuator.



Technical data, continued

Without fieldbus communication

Technical data		
Power supply	24 VDC ±10% UL: NEC Class 2	
Residual ripple with DC	10%	
Power consumption	< 2W	
Electrical connection Multipole	M12, 8-pole	
Output	max. 100 mA per output	

With fieldbus communication; AS-Interface

Technical data		
Profile	S-B.A.E. (A/B slave, max. 62 slaves/master)	
	Certificate No. 87301 acc. to version 3.0	
Power supply	29.5 to 31.6 VDC, UL: NEC Class 2	
through bus line	according to specification	
separated from bus signal	on request	
Power consumption		
Units without external		
power supply		
Max. power consumption	120 mA	
Power consumption in normal		
operation	90 mA	
(after current reduction; Valve + 1 end		
position achieved) Output		
•	≤ 1W over AS-Interface	
Contact rating		
Watch-dog function	integrated	
Electrical connection	M12 4-pins	
Programming data	see operating instructions	

With fieldbus communication; DeviceNet

Technical data		
Profile	Group 2 Only Slave Device; MAC-ID and transfer rate adjustable through DIP-switch	
Power supply	11 to 25 VDC UL: NEC Class 2	
Power consumption	≤ 80 mA	
Output		
Inrush current	≤ 50 mA	
Hold current	≤ 30 mA	
Input		
"0"	0 to 1.5 V	
"1"	≥ 8 V	
Electrical connection	M12-Micro Style - flange connector 5-pins (configuration according DeviceNet-specification)	



Ordering information for process valve system with integrated control head

A complete process valve system consists of a Control Head Type 8695 and a process valve Type 21XX.

The following information is necessary for the selection of a complete system:

•Item no. of the desired control head Type 8695 (see ordering chart on p. 4)

•Item no. of the desired process valve Type 21XX

(see separate datasheet e.g. Type 2100, 2101, 2103)

You order two components and receive a complete assembled and certified valve.

When you click on the orange box "More info." below, you will come to our website for the resp. product where you can download the datasheet.





Ordering chart Control Head Type 8695 (other versions on request)

Electrical	Kommuni- kation	Control	Pilot air ports threaded ports	Item no.	
Actuator series EL	EMENT Type 212	XX process valves	i	Standard	ATEX II cat. 3G/D
M12 multipole	AS-Interface S-	single-acting	G1/8	227 444	265 075
	B.A.E	double-acting	G1/8	227 440	265 069
	DeviceNet	single-acting	G1/8	238 724	265 076
		double-acting	G1/8	265 081	265 070
		single-acting	G1/8	227 446	265 077
		double-acting	G1/8	227 442	265 071
			G1/8	234 246	265 067
Actuator series CLASSIC Type 20XX Prozessventile					
M12 multipole	AS-Interface S- B.A.E	single-acting	G1/8	223 896	265 078
		double-acting	G1/8	223 906	265 072
	DeviceNet	single-acting	G1/8	238 726	265 079
		double-acting	G1/8	238 727	265 073
		single-acting	G1/8	223 895	265 080
		double-acting	G1/8	223 905	265 074
				265 938	265 068

Note: All non-ATEX versions are UL approved.

Further versions on request

Approvals FM

Additional

push-in pilot air ports (tube Ø 6mm / 1/4")

Ordering chart adapter kit (has to be ordered separately)

Description	Actuator size	Control function	Item no.
Adapter kit ELEMENT Types 21XX	Ø50 mm	universal	679 918
Adapter kit CLASSIC Types 20XX	Ø40 mm	universal	683 057
Adapter kit CLASSIC Types 20XX Globe and angle seat valves 2012/2000 Diaphragm valve 2030/2031	Ø50 mm	universal	683 058 683 059
Adapter kit CLASSIC Types 20XX	Ø63 mm 1)	universal	683 060

For installation kits to 3rd party process valves please see datasheet installation kits for hygienic process valves or contact your sales office for related drawings or individual engineering support

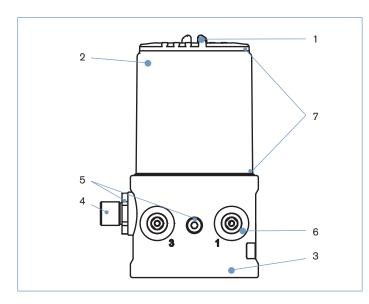
Ordering chart accessories

Description	Item no.
M12 socket, 8-pins, 5m assembled cable	919 267
M12 socket, 4-pins, 5m assebled cable	918 038
M12 socket, 5-pins, 5m assembled cable	264 606
Silencer G1/8	780 779
Silencer, push-in connector	902 662
Sensor puck (spare part)	677 245

¹⁾ When combining actuator size Ø 63 mm with 8695 CLASSIC reduced switching dynamics should be expected. Please choose Type 8691 for shorter response times.



Materials



- **Cover** PC
- 2 Body casing Stainless steel
 - Basic body

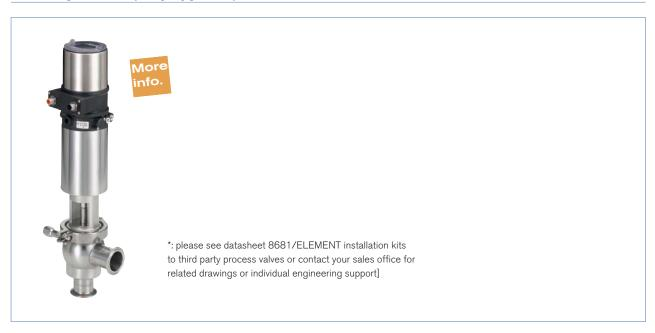
3

- Plug M12 Stainless steel
- 5 Screws Stainless steel
 - Push-in connector POM/stainless steel
 Threaded ports G1/8 Stainless steel

PPS

Sealing EPDM

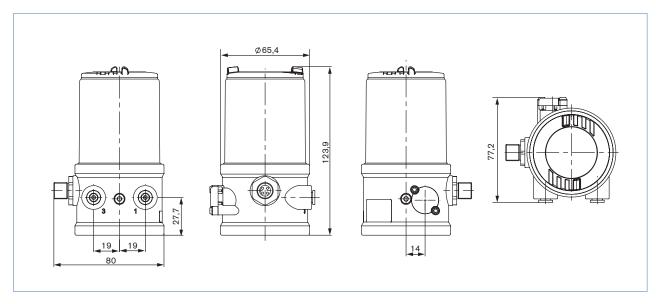
Mounting on third party hygienic process valves



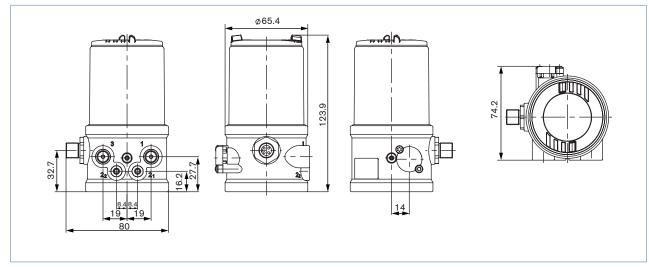
burkert

Dimensions [mm]

Mounting on process valve ELEMENT Types 21XX



Mounting on process valve CLASSIC Types 20XX



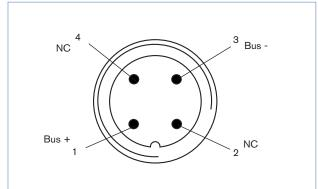
burkert

Electrical installation

AS-Interface

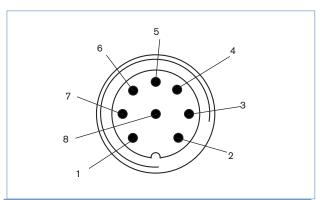
Multipole connection AS-Interface

Bus connection (M12-circular connector, 4-pins, male)



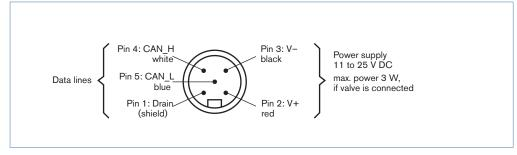
Pin	Description	Configuration
1	Bus +	bus line AS-Interface +
2	NC	not assigned
3	Bus -	bus line AS-Interface -
4	NC	not assigned

24 V DC Multipole connection M12, 8-pins



Pin	Description	Configuration
1	Limit switch 1	IN 1 / TOP
2	Limit switch 2	IN 2 / BOTTOM
3	Power supply	GND
4	Operating voltage +	24 V DC
5	Valve control +	Valve +
6	Valve control -	Valve
7	n.a.	not assigned
8	n.a.	not assigned

With fieldbus communication DeviceNet



www.burkert.com