**Product Information - SA/CT** 

**FOOD** 

# Sanitary RTDs and Temperature Transmitters

#### Introduction

Anderson-Negele's electronic temperature sensors combine our industry proven, all stainless steel construction with modular components. Interchangeable RTD elements, wiring heads, transmitter modules and digital displays can be individually selected. Components can be factory or field assembled in the optimum configuration for any application.

To further facilitate adaptability, our RTD's are offered with the widest selection of sanitary clamp, thermowell and flush-mount fittings; and with sealed cable, quick disconnect, or wiring heads options. Our temperature transmitters are available in analog and HART "SMART" versions. These modules can be factory or field installed in any standard (CT) wiring head or panel mounted remotely from the RTD element allowing for greater flexibility.

New Dual Output options provide two signals in virtually any combinations. Ordering information, technical specifications and dimensional drawings are included herein, or for more information please visit our Web Site at www. anderson-negele.com, or contact your local Authorized Anderson-Negele Distributor.

#### **Authorizations**





#### **Features**

- Modular components provide maximum configuration flexibility
- Unique element-to-housing design eliminates exposed threads, lowers profile
- All stainless steel construction with O-ring seals for maximum corrosion and moisture protection
- Custom lengths (up to 6") available at no extra charge
- · Dual Output Options
- · Quick Disconnect Options

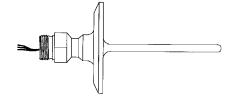


## Introduction - Sanitary RTD's

Anderson SA-Series RTD sensors are 100 ohm, 3-wire, DIN standard elements designed for direct immersion in sanitary applications or in any of a wide variety of thermowells. Sensors are available in single or dual element configurations. Single element styles may be specified with factory sealed, shielded cables up to 200 feet in length, or in our unique modular design or with our new water-tight quick disconnect. The modular elements can be mated with either the "mini" head for stand-alone RTD applications or our transmitter head for analog or "SMART" transmitter applications. All dual element sensors are supplied in the modular configuration, now available with dual output wiring heads as well.

All sensors feature completely sealed internals for maximum moisture and vibration resistance. They provide the fastest possible response characteristics due to our unique method of internal element attachment which eliminates all air and non-metallic materials between the element and the process material being monitored. These sensors are constructed entirely of 316L grade stainless steel.

- All stainless steel with no exposed threads
- Compact, low in profile
- Field serviceable replaceable elements
- Multiple wiring options



RTD ELEMENTS		WRITING HEADS	
General:	100 ohm, 3-wire* sensors which conform to DIN standards. Single element standard; dual element optional	General:	The wiring heads are designed to accept any type of RTD element, but offers the cleanest package when coupled with Anderson "no
Coefficient:	.00385 ohms/ohm/Deg. C		exposed thread" RTD's, which provide an
Accuracy:	.1% at 0°C (Band 1) Standard	M	O-ring seal against the housing.
Probe Diameters:	1/4" standard for sanitary clamp styles	Material:	304 Stainless Steel
	(1"-4") single or dual element.	Surface Finish:	32 micro-inch Ra max.
	Other diameters available for thermowell installation	Dimensions:	Transmitter: 3.15" O.D. X 2.75" L
Response:	2.5 to 3 seconds for 63% step change	Mini RTD:	2.0" O.D. X 2.3 L
Span:	400°F (221°C) maximum	Penetrations:	(2) at 1/2" - 14 NPT female; (1) centered in
Low End:	-50°F (-45°C) minimum		bottom plate; (1) in side beneath cap rim.
High End:	350°F (176°C) maximum	Cable Connections:	Standard NEMA 4X "Hubbell" style cable
Material:	316 "L" Stainless Steel wettable parts		"grip", or Optional Quick Disconnect with
Surface Finish:	25 micro-inch Ra		Field Wireable Connector
	32 micro-inch Ra (thermowell fittings)	Ratings:	NEMA 4X; IP66
Fitting Styles:	All standard sanitary clamp styles, including		
	fractional clamps and mini thermowell		
	styles; Refer to ordering matrix for details		
* DTD/s with avial dia			
	connect are configured for 4-wire connection to ors from connection resistance.		

#### Introduction - Sanitary RTD's

Any single element RTD can be used with our 4-20 mA transmitters. Our standard 4-20mA transmitter module can be mounted in our transmitter wiring head or in a remote panel. The module not only provides an accurate signal (0.1% of calibrated span) but is also completely sealed in urethane for protection against vibration and moisture. An optional digital display can be mounted in the cap providing local indication of temperature, signal level, or percent output. This option can be factory installed or added in the field. The housing can be oriented vertically or horizontally to simplify wiring and optimize viewing angle. Any of the above may be specified in single (standard) or dual (any combination) outputs. The result is a competitively priced transmitter which is:

- Modular field replaceable/upgradeable components.
- · All stainless steel with no exposed threads
- · Compact, low in profile

•				
•	nο	<i>~</i> 111	catio	۱nc
_	PΕ	C111	Catic	,,,,

#### ANALOG TRANSMITTER MODULE

Input: 3-wire, 100 ohm, DIN standard curve

(385 coefficient)

Output: 2-wire, 4-20 mA analog

Power Supply: 12 to 40 Volts d.c. loop power required Accuracy: 0.1% of calibrated span, linearized

Minimum Span: 50°F or C

Maximum Span: 300°F, 180°C

Minimum Low End: 0°F or C

Maximum Low End: 100°F or C

Minimum High End: 50°F or C Maximum High End: 350°F, 180°C

Wiring Connections: Screw terminals with #3 screws

Isolation: Non-isolated

Burn-Out: Upscale (factory standard) downscale

(consult factory)

Zero Adjustment: "Pot" adjustable to ±25°F (±15°C) typical Span Adjustment: "Pot" adjustable over a 25°F (15°C) range

minimum

## **SMART TRANSMITTER MODULE**

Input: 3-wire, 100 ohm, DIN standard

(.00385 ohms/ohm/°C)

Output: 4-20 mA, linear with temperature; Digital

output signal superimposed on 4-20mA

signal; "HART" compliant

Isolation: Input/Output isolated to 500V rms (707V

p-p)

Accuracy: ± 0.1% of upper range limit (URL); includes

non-linearity, and hysteresis

Stability: 0.1°C per 6 months Minimum Span: 10:1 turndown (23°C)

Maximum Span: 230°C Maximum Range: -50 to 180°C

Power Required: 14-40 VDC external loop power

(unregulated)

Power Supply Effect: Less than 0.005% of span per Volt Max. Loop Resistance: (Supply Voltage - 14) X 40 = Ohms

**AGENCY APPROVALS** 

Electromagnetic

Compatibility (EMC): CE Compliant (for optional LCD only, display

accuracy de-rated up to 2% in 150 - 180 MHz and 230 - 350MHz, 10V/M RF Field).

Hazardous Locations: Meets UL requirements for Class 1, Div. 1&2;

Groups A-D for intrinsically safe apparatus when installed with barrier as required in

control drawing provided

Ambient Limits: -18 to 50°C

Ambient Effects: ±0.13°C per 28°C temperature change

Storage Temperature: -40 to 65°C Humidity: 0-100% RH

Vibration Effects: Withstands 2g at 10-60 Hz Failure Mode: Field selectable, High or Low

Warranty: Two Years

**DISPLAY MODULE** 

General: The display module provides a local display

of temperature (°F or °C) or output value (milliamps or percent). It mounts in the cap and is powered by the loop power supply. It is designed to be easily added to any unit in the field or can be specified initially with

any unit or transmitter.

Digits: 3-1/2 digits
Digit Size: .5" High
Type: LCD

Mounting: Integral to cap; field replaceable/

upgradeable

Units of Display: 4-20mA; 0-100%; Degrees C; Degrees F

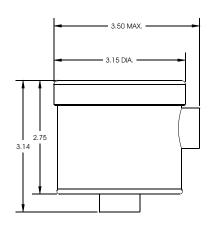
(0-199.9°F max) factory set, or 0-300° F.

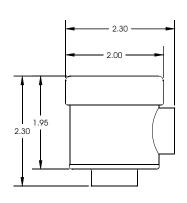
Accuracy: ±0.2% of scale

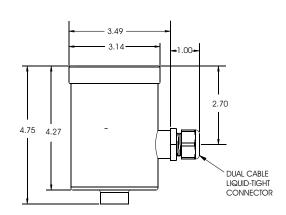
Loop Resistance: Adds less than 250 ohms

# **Dimensional Drawings**

### **MODULAR WIRING HEADS**







TRANSMITTER HEAD

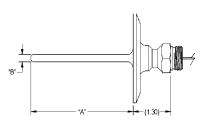
"MINI" RTD HEAD


**DUAL OUTPUT WIRING HEAD** 

#### **RTD FITTING STYLES AND SIZES**

1-1/2" - 4" TRI-CLAMP® STYLE

DESCRIPTION	"A" DIM.	"B" DIM.
1-1/2" TRI-CLAMP®	2-3/4"	1/4" DIA.
2" TRI-CLAMP®	3-1/2"	1/4" DIA.
2-1/2" TRI-CLAMP®	3-1/2"	1/4" DIA.
3" TRI-CLAMP®	3-3/4"	1/4" DIA.
4" TRI-CLAMP®	4-1/2"	1/4" DIA.






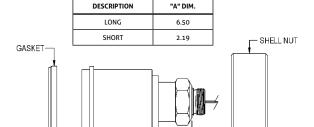
SPRING LOADED STYLES

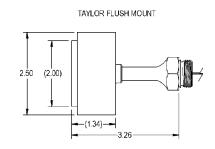
	DESCRIPTION	"A" DIM.	"B" DIM.	
	1/2" NPT	6"	1/4" DIA.	
	1/2" NPT	9"	1/4" DIA.	
j				
в"Т				
	_			

AIC FLUSH MOUNT



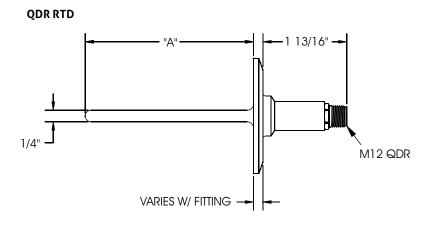




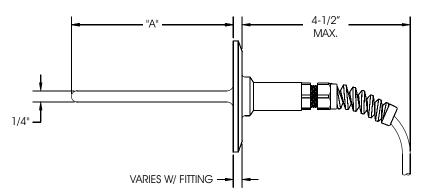


## **Dimensional Drawings**

#### RTD STYLES



#### **SEALED CABLE RTD**



# **Ordering Examples**

- Sanitary Series RTD, single element, 50' sealed cable with strain relief, 1.5" Tri-Clamp® fitting. Model #: SA110040370110
- 2. Sanitary Series RTD, dual element, with wiring head, 2" Tri-Clamp® fitting.

Model #'s: SA520050490000 (RTD)

CT32000001100 (wiring head)

3. Analog (4-20mA) temperature transmitter, 0-150°C range, 0-100% display, with pre-wired RTD, with thermowell fitting for 6" insertion, 1/4" diameter, 1/2" NPT. Horizontal mount wiring head.

Model #'s: SA510840890000 (RTD)

CT13073C022100 (wiring head with transmitter)

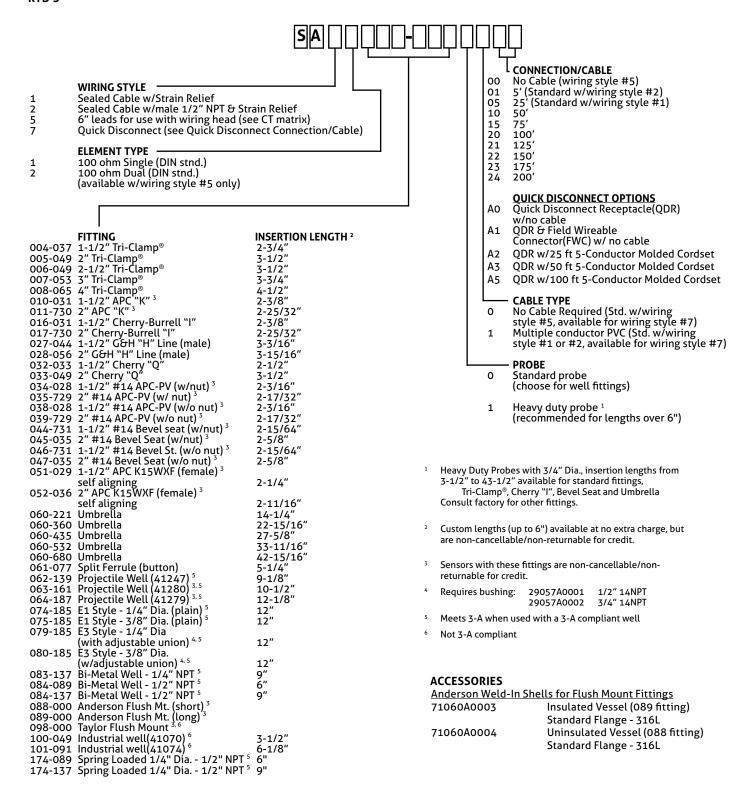
4. Smart (4-20mA with HART) temperature transmitter, field programmable range, no display, with pre-wired RTD, with 1.5" Tri-Clamp® fitting. Vertical mount wiring head with 25' pre-wired cable.

Model #'s: SA510040370000 (RTD)

CT14999P001105 (wiring head with transmitter)

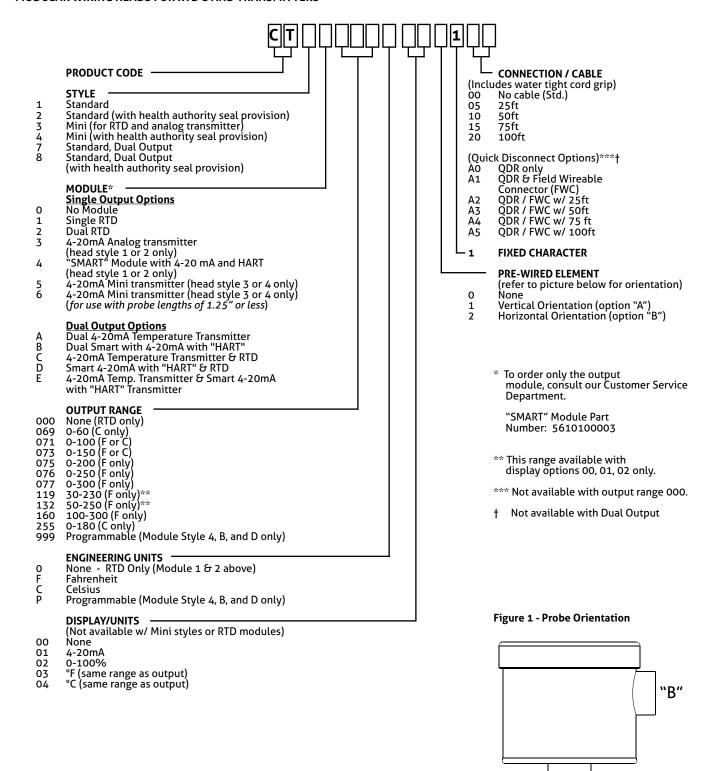
#### **Ordering Information**

#### **RTD'S**



#### **Ordering Information**

#### MODULAR WIRING HEADS FOR RTD'S AND TRANSMITTERS



FOOD